

500Kg Wll

1 Person Customised Assembly & Bagged EN795

ATEX certified

(Contact REID for details)

No. 1 for Lightweight, Portable & Safe Lifting Solutions

REI

PORTA GANTRY RAPIL


A unique ultra-light & rapidly deployable gantry that provides a versatile lifting solution for goods and personnel.

The PORTA-GANTRY RAPIDE adds exciting new dimensions to the PORTA-GANTRY family. A patented gantry that can be assembled in under 60 seconds for both goods and personnel lifting (man-ride) applications.





TRANSPORTABILITY Total weight from just 33kg. Easily transportable by 1 person with integrated wheel and handle.



COMPACT Frames easily fold onto beam forming compact, stowable unit. Fits into a typical service van.



LOAD TROLLEY Innovative quick release trolley or sheave carrier fitted in seconds.



STOW'N'GO A handy storage container to keep your gantry safe during shipping and transporting to and from site.



Video

QUICK RELEASE PINS Assembly with ball lock pins, no bolts or tools required, in less than a minute.



RAPID ATTACHMENTS Winching options can be quickly added without the need for tools.









REDD LIFTING

LEEA Member

ISO 9001

ISO 14001

0HSAS 18001



PORTA-GANTRY RAPIDE Information:

- GOODS WLL Up to 500kg
- PERSONNEL WLL Up to 250kg
- **3 PERSON FALL ARREST** EN795:1997 certified as part of an EN363 compliant system
- ATEX Suitable for use in ATEX Zone 2 explosive atmospheres
- LIGHTWEIGHT & PORTABLE Within manual handling guidelines, weighing only 33kg

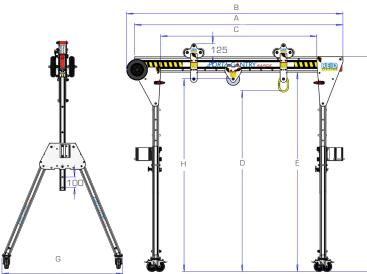
• EASY USE

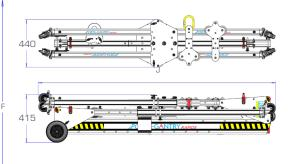
- Adaptable, multi-purpose trolleys - goods and personnel rated

- Load bearing, lockable castors for easy positioning (ACOP advises no gantry movement under load except where a competent person has undertaken a suitable Risk Assessment & Method Statement and has deemed appropriate)

• **CONFIGURATIONS** Range of beam lengths up to 4m and configurations available

Notified Body Approval SGS UK (0120); Patented & registered designs.





	Dimensions (mm)													WLL			Unit Weight	
	A Beam Length	в	C _{Min}	C _{Max}	D _{Min}	D _{Max}	E _{Min}	E _{Max}	F _{Min}	F _{Max}	G	H _{Min}	H _{Max}	J	Goods Capacity (kg)	Fall Arrest Capacity* (Persons)	Personnel * (kg)	(kg)
PGRS20	2000	2076	1100	1500	1738	1938	1914	2114	2064	2264	1158	1850	2050	2190	500	3	250	33
PGRS23	2300	2376	1200	1800										2376	400	2	200	34
PGRS40	4000	4076	2700	3500										4076	250	1	125	40
PGRM20	2000	2076	1100	1500	1642	2042	1818	2218	1968	2368	1215	1755	2155	2076	- 400	2	200	34
PGRM23	2300	2376	1200	1800										2376				34
PGRM40	4000	4076	2700	3500										4076				40
PGRT20	2000	2076	1100	1500	1916	2816	2092	2992	2242	3142	1586	2028	2928	2631				38
PGRT23	2300	2376	1200	1800										2631				39
PGRT40	4000	4076	2700	3500										4076				44

*Ratings using European standards. Contact REID Lifting for other standards.

www.reidlifting.com +44 (0)1291 620796 sales@reidlifting.com

Dimensions